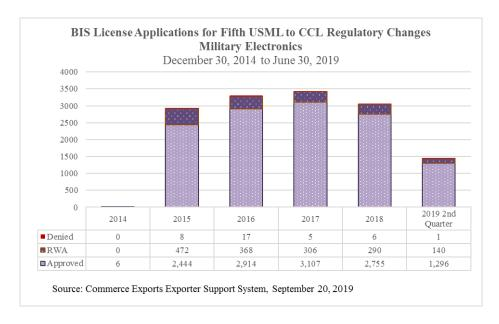
The Fifth USML to CCL Regulatory Change Military Electronics

December 30, 2014 to June 30, 2019

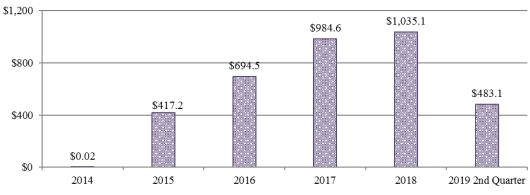
Since the fifth USML to CCL regulatory change became effective on December 30, 2014, BIS has processed a total of 14,133 applications for a value of \$21.2 billion for the eight 600-Series items created by this rule through June 30, 2019.. The average number of BIS license applications is 262 per month. BIS has approved 12,520 licenses for a value of \$19.3 billion and the approval rate is 88.6%.



From the effective date of December 30, 2014 to June 30, 2019, U.S. exports of items in the fifth USML to CCL regulatory change – Military Electronics items (3y611 and 9y620) under BIS jurisdiction totaled 52,730 shipments for \$3.6 billion.

U.S. Exports under the Fifth USML to CCL Regulatory Change under BIS Jurisdiction

December 30, 2014 to June 30, 2019 Smillion



U.S. Quarterly Exports under the Fifth USML to CCL Regulatory Change under BIS Jurisdiction

December 30, 2014 to June 30, 2019 \$million



Source: Automated Export System, October 25, 2019

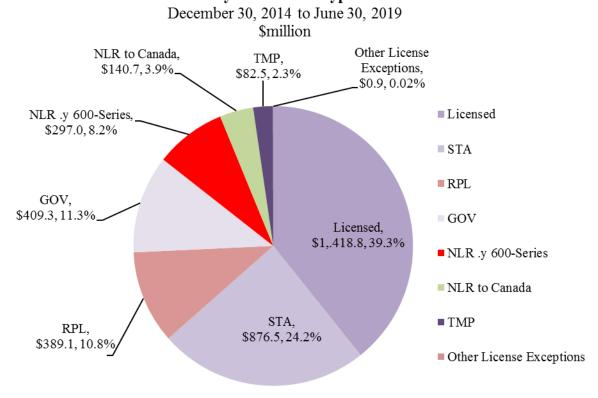
The Fifth USML to CCL Regulatory Change-Military Electronics Top 15 Destinations of U.S. Exports under BIS Jurisdiction

December 30, 2014 to June 30, 2019

		% of Total	Value	
Country	Shipment Count	Shipment Count	\$million	% of Total Value
Japan	6,139	11.6%	\$949.8	26.3%
United Kingdom	7,239	13.7%	\$305.5	8.5%
Saudi Arabia	1,111	2.1%	\$220.6	6.1%
South Korea	2,658	5.0%	\$215.7	6.0%
Canada	3,263	6.2%	\$183.9	5.1%
Australia	2,369	4.5%	\$182.3	5.0%
United Arab Emirates	769	1.5%	\$145.4	4.0%
Germany	2,788	5.3%	\$126.2	3.5%
Italy	2,602	4.9%	\$113.8	3.1%
Israel	2,141	4.1%	\$105.4	2.9%
Taiwan	647	1.2%	\$82.3	2.3%
France	2,097	4.0%	\$80.5	2.2%
Turkey	1,132	2.1%	\$67.1	1.9%
Netherland	830	1.6%	\$65.4	1.8%
Mexico	4,001	7.6%	\$63.8	1.8%
Top 15 Total	39,786		\$2,907.7	
Top 15 Total/Grand Total		75.5%		80.4%
Grand Total	52,730		\$3,614.6	
Source: Automated Export System, October 25, 2019				

Of the \$3.6 billion in U.S. exports of 600-series items in the fifth USML to CCL regulatory change under BIS jurisdiction from December 30, 2014 to June 30, 2019, licensed exports totaled \$1.4 billion (39.3% of the total); Strategic Trade Authorization (STA) totaled \$876.5 million (24.2%) and Servicing and replacement of parts and equipment (RPL) totaled \$389.1 million (10.8%).

U.S. Exports under the Fifth USML to CCL Regulatory Change Military Electronics by BIS License Type



Source: Automated Export System, October 30, 2019

BIS License Exceptions:

STA: Strategic Trade Authorization

RPL: Servicing and replacement of parts and equipment

GOV: Governments, international organizations, international inspections under the Chemical Weapons

Convention, and the International Space Station

NLR: No License Required

TMP: Temporary imports, exports, reexports, and transfers (in-country)