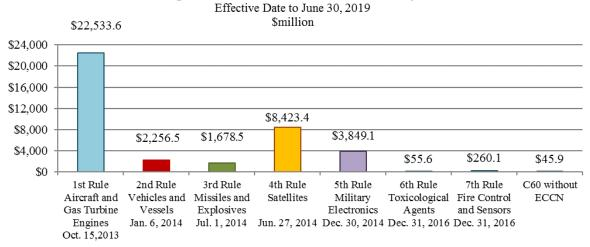
Statistics of U.S. Exports of 600-Series and 9x515 Items

October 15, 2013 to June 30, 2019

Total U.S. Exports of 600-Series and 9x515 Items

U.S. exports of 600-Series and 9x515 items from October 15, 2013 to June 30, 2019 totaled 548,769 shipments¹ for approximately \$39.1 billion under both BIS and DDTC authorization.

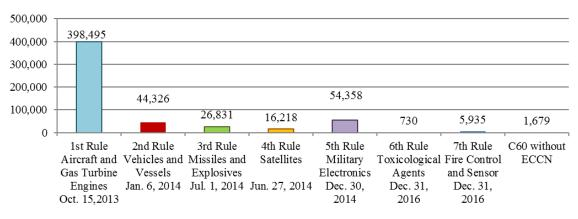
U.S. Exports of 600-Series and 9x515 Items by Value



Source: Automated Export System, October 22, 2019

U.S. Exports of 600-Series and 9x515 Items by Shipment Count

Effective Date to June 30, 2019



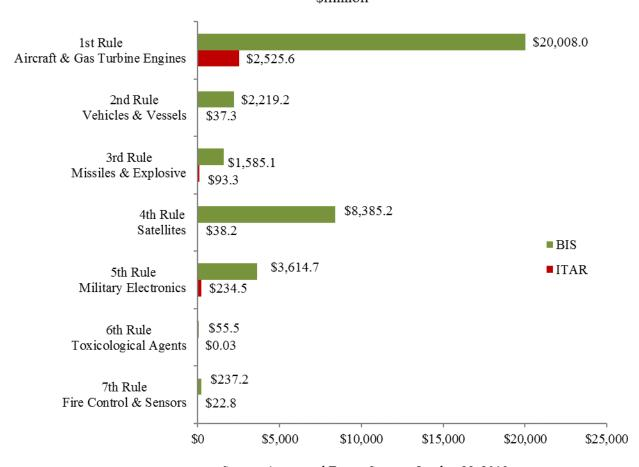
Source: Automated Export System, October 23, 2019

¹ Shipments are defined as exports being sent from one order party to one consignee located in a single country of destination on a single conveyance on the same day.

Of the \$39.1 billion in U.S. exports of 600-Series and 9x515 items from October 15, 2013 to June 30, 2019, \$36.2 billion (92.5 % of the total) was shipped under BIS authorization; and \$2.9 billion (7.5%) was shipped under DDTC authorization².

U.S. Exports of 600-Series and 9x515 Items Under BIS and DDTC Jurisdictions by Value

October 15, 2013 to June 31, 2019 \$million



Source: Automated Export System, October 22, 2019

2

² Note: The totals above under DDTC jurisdiction are derived from Exporter reporting of USML categories with an .x paragraph when the 600-Series ECCN has also been reported in the AES transaction.

U.S. Exports of 600-Series Items under BIS Jurisdiction

Of the \$36.2 billion in U.S. exports under BIS jurisdiction from October 15, 2013 to June 30, 2019:

- > \$27.8 billion were for 600-series items; and
- > \$8.4 billion were for 9x515 items.

Of the \$27.8 billion in U.S. exports under BIS jurisdiction for 600-sereis items, the top 3 destinations were Japan with \$4.7 billion (17.0% of the total value), Canada with \$3.0 billion (10.8%) and the United Kingdom with \$2.8 billion (9.9%).

Top Fifteen Destinations of U.S. Exports of 600-Series Items by Value under BIS Jurisdiction

October 15, 2013 to June 30, 2019

	2/ CT / 1		
Shipment Counts	Shipment Count	\$million	% of Total Value
43,720	8.7%	\$4,733.9	17.0%
44,640	8.8%	\$2,991.8	10.8%
59,557	11.8%	\$2,761.2	9.9%
35,572	7.04%	\$2,142.4	7.7%
22,431	4.4%	\$1,369.6	4.9%
21,184	4.2%	\$1,120.3	4.0%
17,209	3.4%	\$896.8	3.2%
8,621	1.7%	\$875.7	3.2%
14,549	2.9%	\$820.0	3.0%
16,108	3.2%	\$779.0	2.8%
12,556	2.5%	\$708.2	2.6%
21,687	4.3%	\$642.6	2.3%
14,078	2.8%	\$599.0	2.2%
21,653	4.3%	\$503.7	1.8%
9,820	1.9%	\$449.9	1.6%
363,385		\$21,394.2	
	72.0%		77.0%
505,022		\$27,769.4	
Source: Automate	ed Export System, Octobe	er 22, 2019	
	Shipment Counts 43,720 44,640 59,557 35,572 22,431 21,184 17,209 8,621 14,549 16,108 12,556 21,687 14,078 21,653 9,820 363,385	Shipment Counts % of Total Shipment Count 43,720 8.7% 44,640 8.8% 59,557 11.8% 35,572 7.04% 22,431 4.4% 21,184 4.2% 17,209 3.4% 8,621 1.7% 14,549 2.9% 16,108 3.2% 12,556 2.5% 21,687 4.3% 14,078 2.8% 21,653 4.3% 9,820 1.9% 363,385 72.0%	Shipment Counts % of Total Shipment Count Value \$million 43,720 8.7% \$4,733.9 44,640 8.8% \$2,991.8 59,557 11.8% \$2,761.2 35,572 7.04% \$2,142.4 22,431 4.4% \$1,369.6 21,184 4.2% \$1,120.3 17,209 3.4% \$896.8 8,621 1.7% \$875.7 14,549 2.9% \$820.0 16,108 3.2% \$779.0 12,556 2.5% \$708.2 21,687 4.3% \$642.6 14,078 2.8% \$599.0 21,653 4.3% \$503.7 9,820 1.9% \$449.9 363,385 \$21,394.2

Top Ten ECCNs of U.S. Exports of 600-Series Items by Value under BIS Authorization

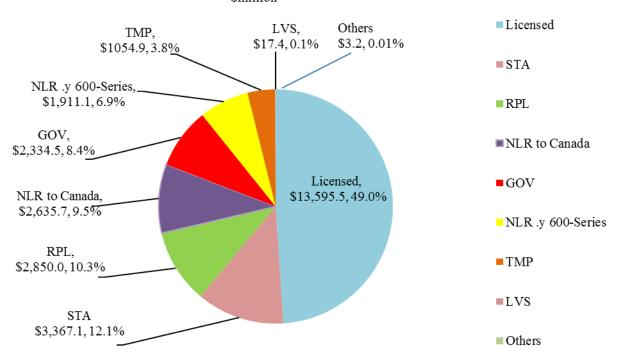
October 15, 2013 to June 30, 2019

ECCN	Description	
9A610	Military aircraft and related commodities	
9A619	Military gas turbine engines and related commodities	
3A611	Military electronics	
0A606	Ground vehicles and related commodities	
9A604	Commodities related to launch vehicles, missiles, and rockets	
1A613	Armored and protective "equipment" and related commodities	
9B610	Test, inspection, and production "equipment" and related commodities "specially designed" for the "development" or "production" of commodities enumerated in ECCN 9A610 or USML Category VIII	
0A614	Military training "equipment"	
8A609	Surface vessels of war and related commodities	
7A611	Navigation and avionics equipment and, systems and "parts," "components," "accessories," and "attachments" "specially designed" therefor, "specially designed" for a military application that are not enumerated in any USML category or another "600 series" ECCN are controlled by ECCN 3A611.	
	Export System, October 22, 2019	

Of the \$27.8 billion in U.S. exports of 600-series items under BIS jurisdiction from October 15, 2013 to June 30, 2019, licensed exports totaled \$13.6 billion (49.0% of the total); STA totaled \$3.7 billion (12.1%); and RPL totaled \$2.9 billion (10.3%).

U.S. Exports of 600-Series Items by BIS License Type

October 15, 2013 to June 30, 2019 \$million



Source: Automated Export System, October 22, 2019

BIS License Exceptions:

STA: Strategic Trade Authorization

RPL: Servicing and replacement of parts and equipment

NLR: No License Required

GOV: Governments, international organizations, international inspections under the Chemical Weapons

Convention, and the International Space Station

TMP: Temporary imports, exports, reexports, and transfers (in-country)

LVS: Shipments of limited value