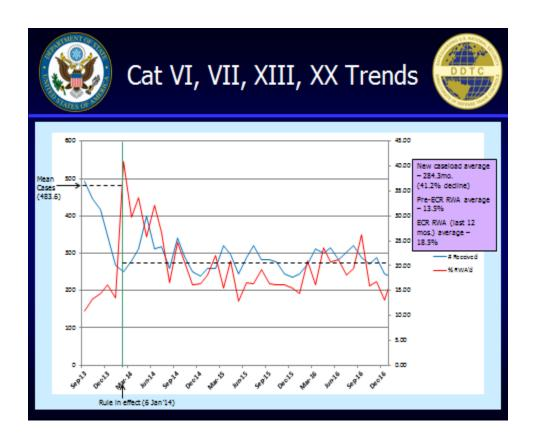
2017 1st Quarter

### License Applications and U.S. Exports

#### **Vehicles and Vessels**

January 6, 2014 to March 31, 2017

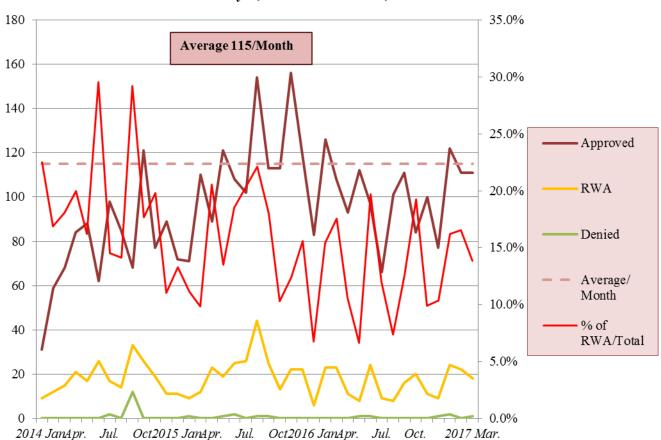
The license applications for items in categories VI (Vessels), VII (Vehicles), XIII (Auxiliary Military Equipment) and XX (Submersible Vessels) of the United States Munitions List (USML) have declined 41.2% from an average of 484 to 284 per month through March 31, 2017. The average monthly drop of 200 license applications is the result of certain items transitioning to the Commerce Control List (CCL) under Export Control Reform (ECR).



Source: The Directorate of Defense Trade Controls of the U.S. Department of State, April 2017

Since the Second ECR Transition Rule became effective on January 6, 2014, the average number of BIS license applications for the nineteen 600-Series items created by this rule is 115 per month through March 31, 2017. The approval rate is 83.8%.

BIS License Processing for the Second ECR Transition Rule January 6, 2014 to March 31, 2017



Source: Commerce U.S. Exports Exporter Support System, July 2017

Second Transition Rule

From January 6, 2014 to March 31, 2017, U.S. exports of items in the Second ECR transition Rule – Vehicles and Vessels items (0y606, 8y609, 8y620 and 0y617) under BIS jurisdiction totaled 26,138 shipments for \$1.0 billion.

## U.S. Exports under the Second ECR Transition Rule Items under BIS Jurisdiction

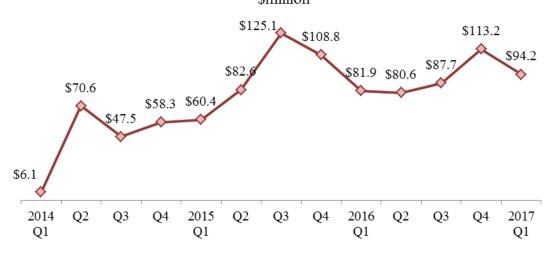
January 6, 2014 to March 31, 2017 \$million



Source: Automated Export System, July 2017

## U.S. Quarterly Exports of the Second ECR Transition Rule Items under BIS Jurisdiction

January 6, 2014 to March 31, 2017 \$million



Source: Automated Export System, July 2017

#### Second Transition Rule

# The Second Transition Rule-Vehicles and Vessels Top 15 Destinations of U.S. Exports under BIS Jurisdiction

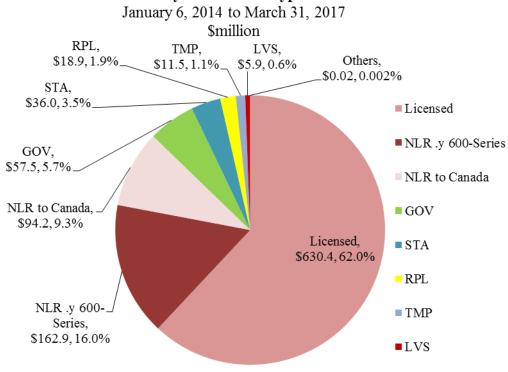
October 15, 2013 to March 31, 2017

October 13, 2013 to March 31, 2017				
		% of Total	Value	% of Total
Country	Shipment Count	Shipment Count	\$million	Value
South Korea	3,856	14.8%	\$146.9	18.2%
Canada	4,555	17.4%	\$120.7	12.6%
Israel	2,436	9.3%	\$118.8	9.3%
Iraq	97	0.4%	\$88.9	8.2%
Turkey	502	1.9%	\$59.5	3.7%
United Arab Emirates	341	1.3%	\$42.5	3.7%
United Kingdom	4,417	16.9%	\$39.9	3.4%
Australia	677	2.6%	\$39.6	3.4%
Japan	3,008	11.5%	\$36.4	3.2%
Saudi Arabia	404	1.5%	\$33.0	2.9%
Kuwait	299	1.1%	\$30.3	2.7%
Germany	866	3.31%	\$26.0	2.4%
Tunisia	9	0.0%	\$25.2	1.8%
Belgium	134	0.5%	\$22.0	1.6%
Singapore	30	0.1%	\$17.0	1.5%
Top 15 Total	21,631		\$846.8	
Top 15 Total/				
Grand Total		82.8%		83.2%
Grand Total	26,138		\$1,017.3	
Source: Automated Expor	t System, July 2017			

Second Transition Rule

Of the \$1.0 billion in U.S. exports of 600-series items in the Second ECR transition rule under BIS jurisdiction, licensed exports totaled \$630.4 million (62.0% of the total); No License Required (NLR) for .y 600-series items totaled \$162.9 million (16.0%); and NLR for 600-series items to Canada totaled \$94.2 million (9.3%).

## U.S. Exports of the Second ECR Transition Rule Items by BIS License Type



Source: Automated Export System, July 2017

#### **BIS** License Exceptions:

NLR: No License Required

GOV: Governments, international organizations, international inspections under the Chemical

Others

Weapons Convention and the International Space Station

STA: Strategic Trade Authorization

RPL: Servicing and replacement of parts and equipment

TMP: Temporary imports, exports, reexports, and transfers (in-country)

LVS: Shipments of limited value