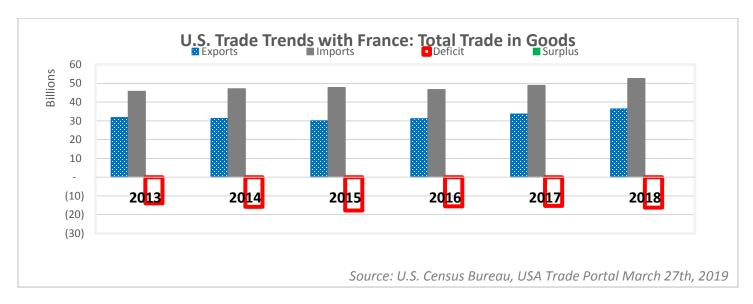


### U.S. Trade with France

#### I. Total U.S. Trade in goods with France

In 2018, U.S. exports to France totaled \$36.3 billion, an 8.1% (\$2.7 billion) increase from 2017; U.S. imports from France totaled \$52.5 billion, a 7.4% (\$3.6 billion) increase; and the trade deficit was \$16.2 billion, a 5.8% (\$892.3 million) increase.



In 2018, <u>2.2%</u> of total <u>U.S. exports</u> were shipped to France while <u>2.1%</u> of total <u>U.S. Imports</u> were delivered from France. In 2018, the level of U.S. exports to, and the level of U.S. imports from France is currently above the five-year average level by value. The U.S. maintains a trade deficit with France.

Calendar Year	2013	2014	2015	2016	2017	2018	2013 - 2017 Average
EXPORTS	\$31.7 B	\$31.2 B	\$30 B	\$31.1 B	\$33.5 B	\$36.3 B	
Δvalue	-	- \$-454.3 N	•	\$1.1 B	\$2.4 B	\$2.7 B	\$31.5 B
Δpct	-	-1.4%	-4.0%	3.8%	7.8%	8.1%	
IMPORTS	\$45.7 B	\$47.1 B	\$47.8 B	\$46.7 B	\$48.8 B	\$52.5 B	
∆value	-	- \$1.3 E	3 \$703.4 M	\$-1.1 B	\$2.1 B	\$3.6 B	\$47.2 B
Δpct	-	- 3.1%	6 1.5%	-2.3%	4.7%	7.4%	
BALANCE	\$-14 B	\$-15.9 B	\$-17.8 B	\$-15.6 B	\$-15.4 B	\$-16.2 B	
∆value <sup>™™</sup>	-	- \$-1.9 E	3 \$-1.97 B	\$2.2 B	\$261.4 M	\$-892.3 M	\$-15.7 B
∆pct	-	- 13.3%	6 12.4%	-12.5%	-1.7%	5.8%	•
9	Source: U.S. Ce	ensus Bureau, USA	Trade Portal March 2	?7th, 2019 ; Value o	of Data in M = millio	ns; B = billions	



## U.S. Trade with France

In 2018, of the \$36.3 billion in U.S. exports to France, the top commodity sectors were Transportation Equipment (39.8%), Machinery and Mechanical Appliances (15.5%) and Chemicals, Plastics, Leather (13.6%).

In 2018, of the \$52.5 billion in U.S. imports from France, the top commodity sectors were Machinery and Mechanical Appliances (23.3%), Chemicals, Plastics, Leather (20.0%), and Transportation Equipment (13.6%).

2018 U.S. Imports from France by Sector	2018 U.S. Commodity Trade With France	2018 U.S. Exports to France by Sector
\$52,521,799,215	Total Value All Commodities	\$36,326,329,368
11.7%	Agriculture (Chapters 01-24)	2.3%
2.3%	Minerals (Chapters 25-27)	6.9%
20.0%	Chemicals, Plastics, Leather (Chapters 28-43)	13.5%
1.2%	Wood Products (Chapters 44-49)	0.6%
0.9%	Textiles and Footwear (Chapters 50-67)	0.4%
3.2%	Stone, Glass, & Semiprecious Metals (Chapters 68-71)	2.7%
3.3%	Base metals (Chapters 72-83)	4.3%
23.3%	Machinery (Chapters 84-85)	15.5%
13.6%	Transportation (Chapters 86-89)	39.8%
4.9%	Optical, Measuring, Medical or Other Instruments (Chapters 90-92)	5.7%
0.0%	Arms & Ammunition (Chapter 93)	0.2%
1.2%	Miscellaneous Manufactured Items (Chapters 94 - 96)	0.6%
6.0%	Art & Antiques (Chapter 97)	4.2%
8.6%	Special Items (Chapters 98-99** Imports only 99)	3.3%
•	Source: U.S. Census Bureau, USA Trade Portal March 27th, 2019	9



# U.S. Exports to France

#### II. U.S. Exports to France subject to U.S. Government Filing Requirements

In 2018, of the \$36.3 billion in U.S. exports to France:

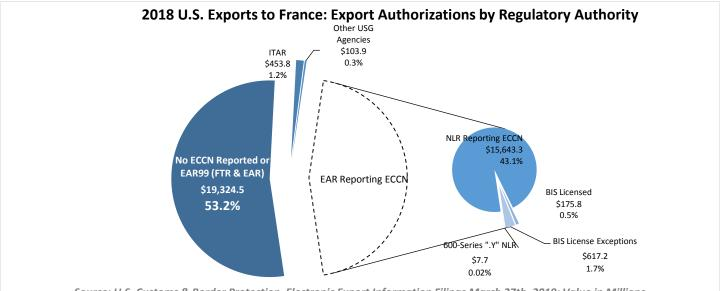
- o 2.2% were subject to a BIS license requirement.
  - 0.5% were exported under a BIS license; Worldwide, 0.4% were exported under a BIS license.
  - 1.7% were exported under a BIS license exception; Worldwide, 1.2% were exported under a BIS license exception.
- o 43.1% were exported under No License Required with an ECCN; Worldwide, 12.1% were exported under No License Required with an ECCN.
- o 0.02% were exported under NLR for .y 00-series items; Worldwide, 0.02% were exported under NLR for .y 600-series items.

	2016	2017	2018	
Department of State	\$305.5	\$860.7	\$453.8 \$103.9 \$35,768.5	
Other USG Agencies	\$67.3	\$110.4		
Department of Commerce	\$30,780.5	\$32,624.5		
BIS Licensed	\$248.8	\$174.6	\$175.8	
BIS License Exceptions	\$647.9	\$1,173.0	\$617.2	
NLR reporting an ECCN	\$11,801.7	\$13,287.3	\$15,643.	
NLR reporting EAR99	\$8,460.0	\$8,849.5	\$9,480.9	
NLR not reporting an ECCN	\$9,615.4	\$9,134.7	\$9,843.6	
600-Series ".Y" Paragraph NLI	R \$6.7	\$5.3	\$7.7	

Value in Millions; Source: U.S. Customs & Border Protection, Electronic Export Information Filings March 27th, 2019

Reaso	ons for Control	Chemical and Biological Weapons		Nuclear Nonproliferation National Security		Missile Tech	Regional Stability		Firearms Crime Control		rol	Anti-Terrorism					
	France	CB:1	CB:2	CB:3	NP:1	NP:2	NS:1	NS:2	MT:1	RS:1	RS:2	FC:1	CC:1	CC:2	CC:3	AT:1	AT:2
	Trance	X					X		X	X							

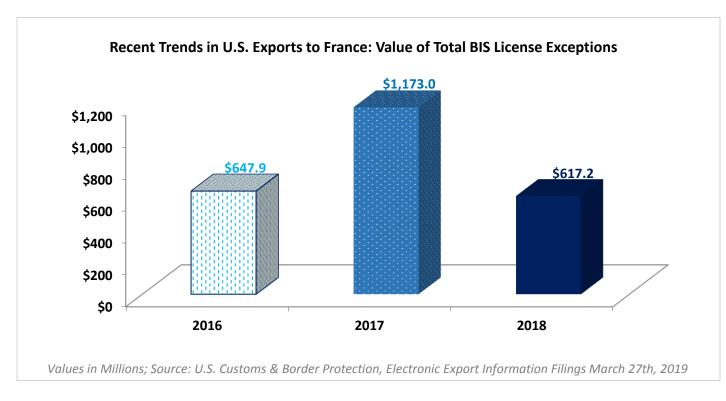
CFR 15 Part 738 Supplement 1



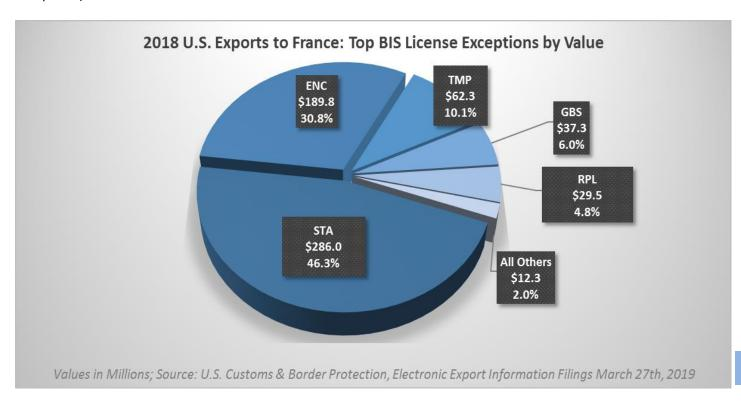
Source: U.S. Customs & Border Protection, Electronic Export Information Filings March 27th, 2019; Value in Millions



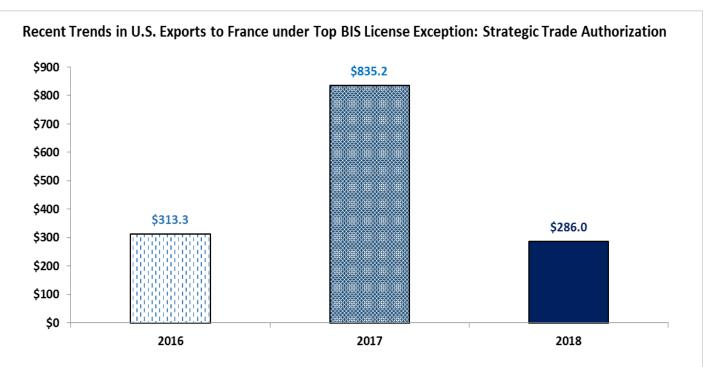
In 2018, U.S. exports to France shipped under a BIS license exception totaled \$617.2 million, a 47% (\$555.9 million) decrease from 2017.



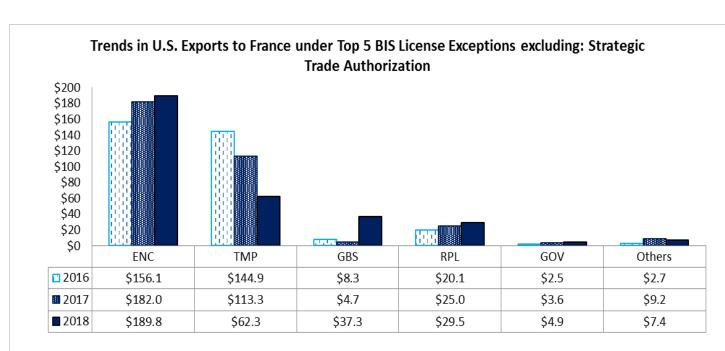
In 2018, the top license exception Strategic Trade Authorization (STA) totaled \$286.0 million (46.3% of all license exceptions).







Values in Millions; Source: U.S. Customs & Border Protection, Electronic Export Information Filings March 27th, 2019



Note: The BIS License Exception for Strategic Trade Authorization is excluded from this chart

Values in Millions; Source: U.S. Customs & Border Protection, Electronic Export Information Filings March 27th, 2019



Top 1	Ten ECCNs by	y Value to France				
#1	#1 7A103 Instrumentation, Navigation Equip./Systems Not					
#2	9A610	Military Aircraft and Related Commodities				
#3	3A611	Military Electronics				
<b>(7)</b> #4	9A515	Spacecraft and Related Commodities				
<b>4</b> 5	1C107	Graphite and Ceramic Materials, Other Than Those Controlled by 1C007				
#3 #4 #5 #6 #7	9A619	Military Gas Turbine Engines and Related Commodities				
#7	3A101	Electronic Equip./Devices Not Controlled By 3A001				
#8	9A991	Aircraft N.E.S. and Gas Turbine Engines not Controlled by 9A001 or 9A101				
#9	6A003	Cameras				
#10	7A002	Gyros and Angular Rate Sensors,				

Source: U.S. Customs & Border Protection, Electronic Export Information Filings March 27th, 2019

Тор Т	Top Ten ECCNs by Value to France								
#1	9A515	Spacecraft and Related Commodities							
#2	5A002	Systems/Equip./Integrated Circuits for Info Sec							
#3	3A001	Electronic Components							
#4	9A991	Aircraft N.E.S. and Gas Turbine Engines not Controlled by 9A001 or 9A101							
#5	EAR99	Items subject to the EAR that are not elsewhere controlled							
#6	9A610	Military Aircraft and Related Commodities							
#7	7A994	Other Navigation Direction Finding Equip Not Controlled under 7A003							
#8	3A611	Military Electronics							
#9	9A001	Aero Gas Turbine Engines							
#10	9B001	Equip., tooling Or Fixtures, "Specially Designed" for Manufacturing Ga							

Source: U.S. Customs & Border Protection, Electronic Export Information Filings March 27th, 2019

\*Note: No ECCN is Required for License Exception TMP per EAR 758.1(g)(2)

$\Box$	op Ten E0	CCNs by	Value to France
	<b>#1</b> 9 <i>A</i>	4991	Aircraft N.E.S. and Gas Turbine Engines not Controlled by 9A001 or 9A101
	# <b>2</b> E/	AR99	Items subject to the EAR that are not elsewhere controlled
	<b>#3</b> 7 <i>A</i>	۹994	Other Navigation Direction Finding Equip Not Controlled under 7A003
with	<b>#4</b> 5 <i>A</i>	4991	Telecommunication Equip. Not Controlled by 5A001
王	<b>#5</b> 3E	3991	Other Mfg/Test Equip. Not Controlled By 3B001
3	<b>#6</b> 5 <i>A</i>	4992	Equipment not controlled by 5A002
	<b>#7</b> 10	C010	Fibrous/Filamentary Materials as follows (see List of Items Controlled)
	<b>#8</b> 3 <i>A</i>	4999	Specific Processing Equip., N.E.S.
Z	<b>#9</b> 6 <i>A</i>	4005	Optical Equip. (Lasers)
#	<b>10</b> 6	4998	Radar Systems, Equip. and Major "Components," N.E.S., and "Specially D

Source: U.S. Customs & Border Protection, Electronic Export Information Filings March 27th, 2019

NOTE: ECCN Descriptions have been truncated; please review Commerce Control List for Full Description



	Top 1	en ECCNs by	Count to France
	#1	9A610	Military Aircraft and Related Commodities
	#2	7A103	Instrumentation, Navigation Equip./Systems Not
Ш	#3	9A619	Military Gas Turbine Engines and Related Commodities
<u>S</u>	#4	3A611	Military Electronics
	#5	1C107	Graphite and Ceramic Materials, Other Than Those Controlled by 1C007
Ö	#6	7A002	Gyros and Angular Rate Sensors,
H	#7	7A001	Accelerometers for use In Navigation Or Guidance S
	#8	1C351	Human and Animal Pathogens and toxins
	#9	9A515	Spacecraft and Related Commodities
	#10	EAR99	Items subject to the EAR that are not elsewhere controlled

Source: U.S. Customs & Border Protection, Electronic Export Information Filings March 27th, 2019

	Top Ten ECCNs by Count to France								
10	#1	5A002	Systems/Equip./Integrated Circuits for Info Sec						
Ž	#2	9A610	Military Aircraft and Related Commodities						
O	#3	EAR99	Items subject to the EAR that are not elsewhere controlled						
H	#4	9A991	Aircraft N.E.S. and Gas Turbine Engines not Controlled by 9A001 or 9A101						
	#5	5D002	"Sortware" as follows (see List of Items Controlled)						
	#6	3A001	Electronic Components						
19	#7	9A515	Spacecraft and Related Commodities						
	#8	7A994	Other Navigation Direction Finding Equip Not Controlled under 7A003						
	#9	3A611	Military Electronics						
	#10	Blank	No ECCN Reported for TMP*						

Source: U.S. Customs & Border Protection, Electronic Export Information Filings March 27th, 2019

\*Note: No ECCN is Required for License Exception TMP per EAR 758.1(g)(2)

	Top	Ten ECCNs by	Count to France
Z	#1	EAR99	Items subject to the EAR that are not elsewhere controlled
K	#2	9A991	Aircraft N.E.S. and Gas Turbine Engines not Controlled by 9A001 or 9A101
$\mathbf{H}$	#3	7A994	Other Navigation Direction Finding Equip Not Controlled under 7A003
	#4	5A992	Equipment not controlled by 5A002
Æ	#5	5A991	Telecommunication Equip. Not Controlled by 5A001
3	#6	3B991	Other Mfg/Test Equip. Not Controlled By 3B
~	#7	4A994	Computers Not Controlled By 4A001 or 4A003
	#8	3A991	Electronic Devices and Components
Z	#9	1A995	Protective and Detection Equip.
	#10	6A998	Radar Systems, Equip. and Major "Components," N.E.S., and "Specially D

Source: U.S. Customs & Border Protection, Electronic Export Information Filings March 27th, 2019

NOTE: ECCN Descriptions have been truncated; please review Commerce Control List for Full Description

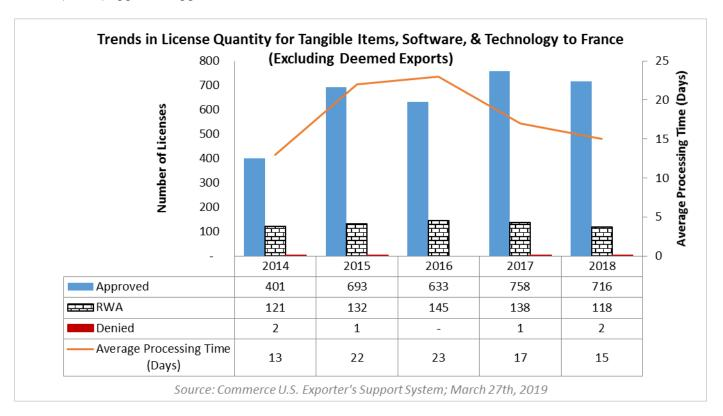


### **BIS** License Determination Trends for France

#### **III. BIS Licensing to France**

In 2018, BIS reviewed 836 export/re-export applications (not including deemed export applications) valued at \$1.6 billion for France, out of a total of 33,844 applications worldwide valued at \$81.3 billion.

– Approved applications for France totaled 716 (85.6% of the total applications) for \$1.2 billion, compared to the 29,032 (85.8%) approved applications for all destinations that totaled \$64.3 billion.



In 2018, BIS reviewed 12 deemed export applications from France, out of a total of 1,007 applications worldwide.

-Approved applications for France totaled 12 (100% of the total applications), compared to the 846 (91.5%) approved applications for all destinations.

Deemed Export Licenses for France								
	Approved	RWA	Denied					
2014	4	4	0					
2015	12	1	0					
2016	16	3	0					
2017	9	1	0					
2018	12	0	0					
Source: Commerce	U.S. Exports Exporter	Support System, retrieved	on April 19, 2019					



## **BIS** License Determination Trends for France

