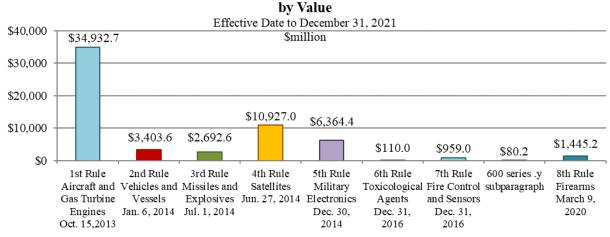
U.S. Exports of 600-Series and 9x515 Items

U.S. Exports under both BIS and DDTC Authorization

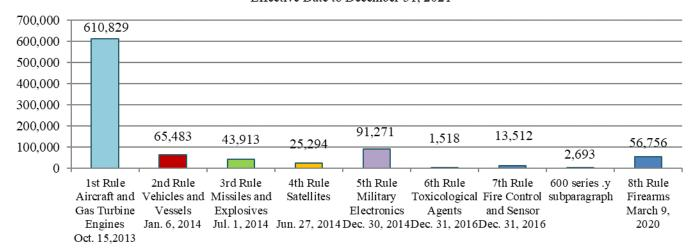
U.S. exports of 600-Series and 9x515 items from October 15, 2013, to December 31, 2021, totaled 911,269 shipments¹ for approximately \$60.9 billion under both BIS and DDTC authorization.

U.S. Exports of 600-Series, 9x515 & Firearms Items under both DDTC & BIS Authorization



Source: Automated Export System, January 5, 2022

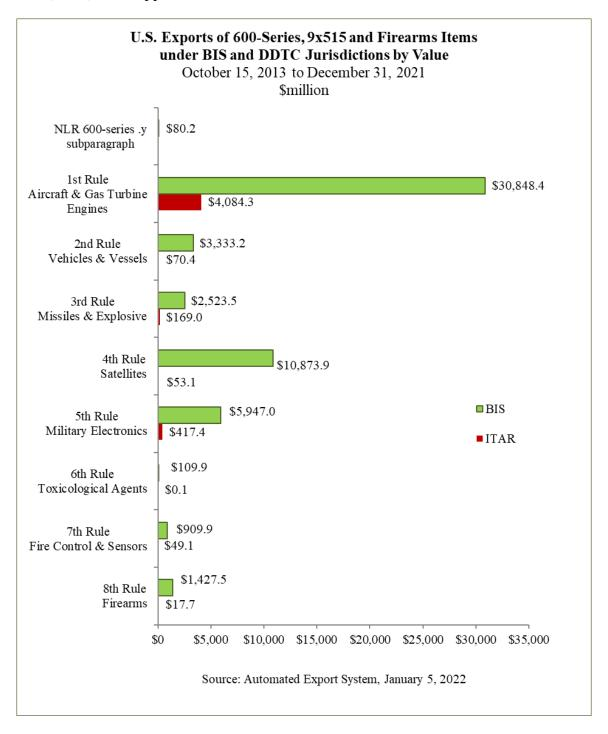
U.S. Exports of 600-Series and 9x515 Items by Shipment Count Effective Date to December 31, 2021



Source: Automated Export System, January 5, 2022

¹ Shipments are defined as exports being sent from one order party to one consignee located in a single country of destination on a single conveyance on the same day.

Of \$60.9 billion in U.S. exports of 600-Series, 9x515 and Firearms items from October 15, 2013, to December 31, 2021, \$56.0 billion (92.0% of the total) was shipped under BIS authorization; and \$4.9 billion (8.0%) was shipped under DDTC authorization.



U.S. Exports of 600-Series Items under BIS Jurisdiction

Of \$56.0 billion in U.S. exports under BIS jurisdiction from October 15, 2013, to December 31, 2021:

- ➤ \$43.8 billion were for 600-series items
- ➤ \$10.8 billion were for 9x515 items (See Rule 4 of USML to CCL Regulatory Change for details)
- ➤ \$1.4 billion were for Firearms items (See Rule 8 of USML to CCL Regulatory Change for details)

Of \$43.8 billion in U.S. exports under BIS jurisdiction for 600-series items, the top 3 destinations were Japan with \$7.5 billion (17.1% of the total value), Canada with \$4.1 billion (9.4%) and the United Kingdom with \$4.0 billion (9.2%).

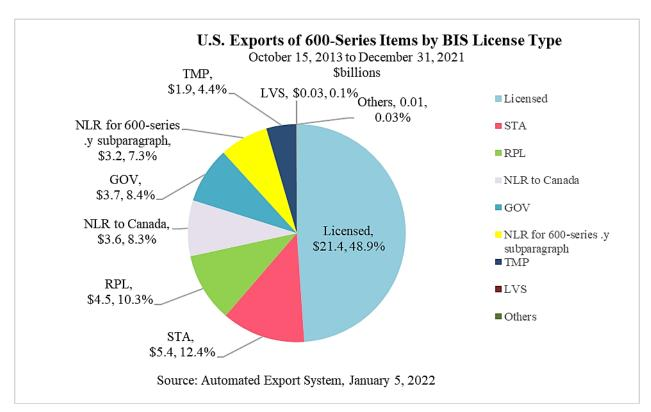
Top Fifteen Destinations of U.S. Exports of 600-Series Items by Value under BIS Jurisdiction

October 15, 2013 to December 31, 2021

	October 13, 2	2013 to December 31,	, 2021	
		% of Total	Value	
Country	Shipment Counts	Shipment Count	\$million	% of Total Value
Japan	64,607	8.2%	\$7,497.7	17.1%
Canada	70,943	9.0%	\$4,107.7	9.4%
United Kingdom	95,863	12.1%	\$4,008.6	9.2%
South Korea	54,403	6.87%	\$3,381.7	7.7%
Israel	36,808	4.6%	\$2,223.1	5.1%
Germany	33,205	4.2%	\$1,701.6	3.9%
United Arab Emirates	23,466	3.0%	\$1,578.4	3.6%
Australia	24,010	3.0%	\$1,301.4	3.0%
Italy	23,351	2.9%	\$1,258.7	2.9%
Taiwan	21,368	2.7%	\$1,236.9	2.8%
Saudi Arabia	12,001	1.5%	\$1,213.3	2.8%
Singapore	32,786	4.1%	\$1,141.6	2.6%
France	25,158	3.2%	\$1,065.5	2.4%
Spain	21,657	2.7%	\$826.6	1.9%
Mexico	35,587	4.5%	\$810.1	1.9%
Top 15 Total	575,213		\$33,352.8	
Top 15 Total/				
Grand Total		72.6%		76.2%
Grand Total	791,917		\$43,752.1	
	Source: Automate	ed Export System, January	y 5, 2022	

Top Ten ECCNs of U.S. Exports of 600-Series Items by Value under BIS Jurisdiction October 15, 2013 to December 31, 2021			
9A610	Military aircraft and related commodities		
9A619	Military gas turbine engines and related commodities		
3A611	Military electronics		
0A606	Ground vehicles and related commodities		
9A604	Commodities related to launch vehicles, missiles, and rockets		
7A611	Military fire control, laser, imaging, and guidance equipment		
9B610	Test, inspection, and production "equipment" and related commodities "specially designed" for the "development" or "production" of commodities enumerated in ECCN 9A610 or USML Category VIII		
1A613	Armored and protective "equipment" and related commodities		
0A614	Military training "equipment"		
8A609	Surface vessels of war and related commodities		
Source: Automated I	Export System, January 5, 2022		

Of \$43.8 billion in U.S. exports of 600-series items under BIS jurisdiction from October 15, 2013, to December 31, 2021, licensed exports totaled \$21.4 billion (48.9% of the total); STA totaled \$5.4 billion (12.4%); and RPL totaled \$4.5 billion (10.3%).



BIS License Exceptions:

STA: Strategic Trade Authorization

RPL: Servicing and replacement of parts and equipment

NLR: No License Required

GOV: Governments, international organizations, international inspections under the Chemical Weapons

Convention, and the International Space Station

TMP: Temporary imports, exports, reexports, and transfers (in-country)

LVS: Shipments of limited value