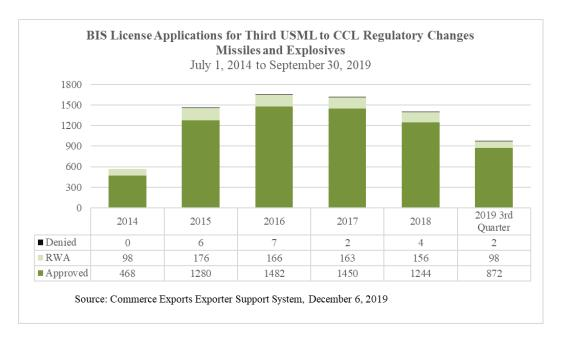
The Third USML to CCL Regulatory Change Missiles and Explosives

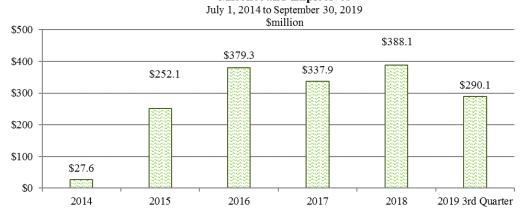
July 1, 2014 to September 30, 2019

Since the third USML to CCL regulatory change became effective on July 1, 2014, BIS has processed a total of 7,673 license applications for a value of \$7.9 billion for the twenty 600-Series items created by this rule through September 30, 2019. The average number of BIS license applications is 122 per month. BIS has approved a total of 6,795 licenses for a value of \$7.3 billion and the approval rate is 88.6%.



From July 1, 2014 to September 30, 2019, U.S. exports of items in the third USML to CCL regulatory change – Missiles and Explosives items (0y604, 0y614, 1y608 and 1y613) under BIS jurisdiction totaled 27,679 shipments for \$1.7 billion.

U.S. Yearly Exports under the Third USML to CCL Regulatory Change under BIS Jurisdiction
Missiles and Explosives



Source: Automated Export System, December 20, 2019

U.S. Quarterly Exports under the Third USML to CCL Regulatory Change under BIS Jurisdiction Missiles and Explosives

July 1, 2014 to September 30, 2019 \$million



Source: Automated Export System, December 20, 2019

The Third USML to CCL Regulatory Change-Missiles and Explosives Top 15 Destinations of U.S. Exports under BIS Jurisdiction by Value

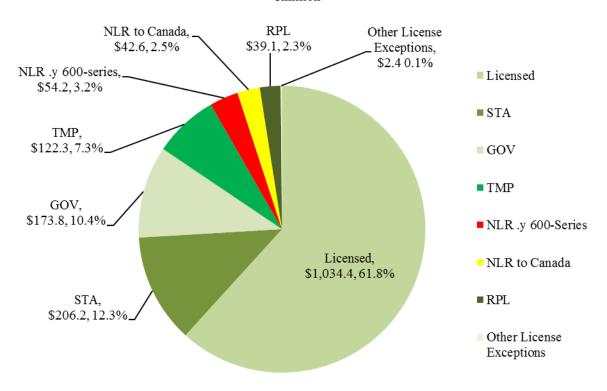
July 1, 2014 to September 30, 2019

	July 1, 2014	to september 30, 20	J19	
		% of Total	Value	
Country	Shipment Count	Shipment Count	\$million	% of Total Value
Japan	2,429	8.8%	\$282.9	16.9%
United Kingdom	4,027	14.5%	\$217.0	13.0%
Israel	1,474	5.3%	\$131.0	7.8%
Mexico	2,991	10.8%	\$124.9	7.5%
Germany	2,204	8.0%	\$113.4	6.8%
Australia	940	3.4%	\$102.0	6.1%
Turkey	306	1.1%	\$74.3	4.4%
United Arab Emirates	284	1.0%	\$65.6	3.9%
Saudi Arabia	340	1.2%	\$62.8	3.8%
South Korea	701	2.5%	\$51.1	3.0%
Canada	2,895	10.5%	\$45.4	2.7%
Italy	278	1.0%	\$42.5	2.5%
Netherlands	472	1.7%	\$34.2	2.0%
Taiwan	209	0.8%	\$30.6	1.8%
Philippines	93	0.3%	\$26.5	1.6%
Top 15 Total	19,643		\$1,404.3	
Top 15 Total/			_	
Grand Total		71.0%		83.8%
Grand Total	27,679		\$1,675.0	
	Source: Automated	Export System, December	er 20, 2019	

Of the \$1.7 billion of U.S. exports of 600-series items in the third USML to CCL regulatory change under BIS jurisdiction from July 1, 2014 to September 30, 2019, licensed exports totaled \$1.0 billion (61.8% of the total); Strategic Trade Authorization (STA) totaled \$206.2 million (12.3%); and Governments and international organizations (GOV) totaled \$173.8 million (10.4%).

U.S. Exports under the Third USML to CCL Regulatory Change Missiles and Explosives by BIS License Type

July 1, 2014 to September 30, 2019 \$million



Source: Automated Export System, December 20, 2019

BIS License Exceptions:

STA: Strategic Trade Authorization

TMP: Temporary imports, exports, reexports, and transfers (in-country)

GOV: Governments, international organizations, international inspections under the Chemical

Weapons Convention and the International Space Station

NLR: No License Required

RPL: Servicing and replacement of parts and equipment