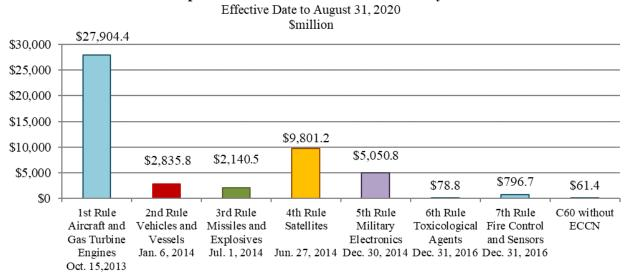
Overview of U.S. Exports of 600-Series and 9x515 Items

U.S. exports of 600-Series and 9x515 items from October 15, 2013 to August 31, 2020 totaled 696,021 shipments¹ for approximately \$48.7 billion under both BIS and DDTC authorization.

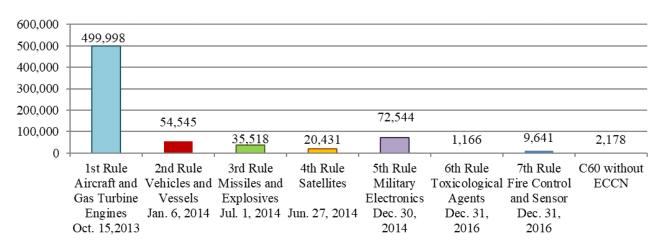
U.S. Exports of 600-Series and 9x515 Items by Value



Source: Automated Export System, October 28, 2020

U.S. Exports of 600-Series and 9x515 Items by Shipment Count

Effective Date to August 31, 2020



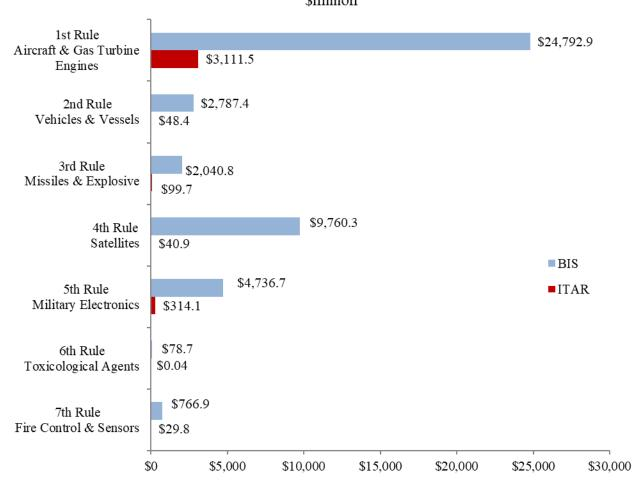
Source: Automated Export System, October 28, 2020

¹ Shipments are defined as exports being sent from one order party to one consignee located in a single country of destination on a single conveyance on the same day.

Of \$48.7 billion in U.S. exports of 600-Series and 9x515 items from October 15, 2013 to August 31, 2020, \$45.0 billion (92.5 % of the total) was shipped under BIS authorization; and \$3.7 billion (7.5%) was shipped under DDTC authorization².

U.S. Exports of 600-Series and 9x515 Items Under BIS and DDTC Jurisdictions by Value

October 15, 2013 to August 31, 2020 \$million



Source: Automated Export System, October 28, 2020

1

.

² Note: The totals above under DDTC jurisdiction are derived from Exporter reporting of USML categories with an .x paragraph when the 600-Series ECCN has also been reported in the AES transaction.

U.S. Exports of 600-Series Items under BIS Jurisdiction

Of \$45.0 billion in U.S. exports under BIS jurisdiction from October 15, 2013 to August 31, 2020:

- > \$35.3 billion were for 600-series items; and
- > \$9.7 billion were for 9x515 items.

Of \$35.3 billion in U.S. exports under BIS jurisdiction for 600-series items, the top 3 destinations were Japan with \$6.1 billion (17.3% of the total value), Canada with \$3.5 billion (10.0%) and the United Kingdom with \$3.3 billion (9.3%).

Top Fifteen Destinations of U.S. Exports of 600-Series Items by Value
under BIS Jurisdiction

October 15, 2013 to August 31, 2020

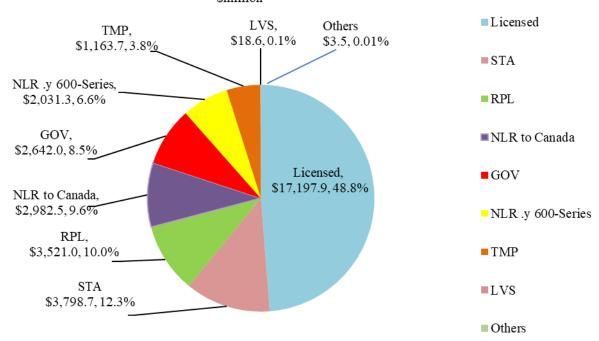
October 13.	<u>, </u>		
Shipment Counts	Shipment Count	\$million	% of Total Value
54,416	8.1%	\$6,099.1	17.3%
57,313	8.5%	\$3,525.4	10.0%
76,667	11.3%	\$3,283.3	9.3%
44,115	6.53%	\$2,688.0	7.6%
29,414	4.4%	\$1,799.2	5.1%
27,239	4.0%	\$1,378.2	3.9%
20,368	3.0%	\$1,102.1	3.1%
10,188	1.5%	\$1,049.3	3.0%
18,532	2.7%	\$1,009.8	2.9%
19,948	3.0%	\$969.2	2.7%
16,537	2.4%	\$932.0	2.6%
18,758	2.8%	\$919.4	2.6%
27,562	4.1%	\$897.4	2.5%
17,460	2.6%	\$708.8	2.0%
28,187	4.2%	\$635.9	1.8%
466,704		\$26,996.9	
	69.1%		76.6%
675,590		\$35,261.8	
Source: Automate	ed Export System, Octobe	er 28, 2020	
	Shipment Counts 54,416 57,313 76,667 44,115 29,414 27,239 20,368 10,188 18,532 19,948 16,537 18,758 27,562 17,460 28,187 466,704	Shipment Counts % of Total Shipment Count 54,416 8.1% 57,313 8.5% 76,667 11.3% 44,115 6.53% 29,414 4.4% 27,239 4.0% 20,368 3.0% 10,188 1.5% 18,532 2.7% 19,948 3.0% 16,537 2.4% 18,758 2.8% 27,562 4.1% 17,460 2.6% 28,187 4.2% 466,704 69.1%	Shipment Counts Shipment Count \$million 54,416 8.1% \$6,099.1 57,313 8.5% \$3,525.4 76,667 11.3% \$3,283.3 44,115 6.53% \$2,688.0 29,414 4.4% \$1,799.2 27,239 4.0% \$1,378.2 20,368 3.0% \$1,102.1 10,188 1.5% \$1,049.3 18,532 2.7% \$1,009.8 19,948 3.0% \$969.2 16,537 2.4% \$932.0 18,758 2.8% \$919.4 27,562 4.1% \$897.4 17,460 2.6% \$708.8 28,187 4.2% \$635.9 466,704 \$26,996.9

Top Ten ECCNs of U.S. Exports of 600-Series Items by Value under BIS Jurisdiction				
October 15, 2013 to August 31, 2020				
ECCN	Description			
9A610	Military aircraft and related commodities			
9A619	Military gas turbine engines and related commodities			
3A611	Military electronics			
0A606	Ground vehicles and related commodities			
7A611	Navigation and avionics equipment and, systems and "parts," "components," "accessories," and "attachments" "specially designed" therefor, "specially designed" for a military application that are not enumerated in any USML category or another "600 series" ECCN are controlled by ECCN 3A611.			
9A604	Commodities related to launch vehicles, missiles, and rockets			
9B610	Test, inspection, and production "equipment" and related commodities "specially designed" for the "development" or "production" of commodities enumerated or otherwise described in ECCN 9A610 or USML Category VIII			
1A613	Armored and protective "equipment" and related commodities			
0A614	Military training "equipment"			
8A609	Surface vessels of war and related commodities			
	Source: Automated Export System, October 28, 2020			

Of \$35.3 billion in U.S. exports of 600-series items under BIS jurisdiction from October 15, 2013 to August 31, 2020, licensed exports totaled \$17.2 billion (48.8% of the total); STA totaled \$3.8 billion (12.3%); and RPL totaled \$3.5 billion (10.0%).

U.S. Exports of 600-Series Items by BIS License Type

October 15, 2013 to August 31, 2020 \$million



Source: Automated Export System, October 28, 2020

BIS License Exceptions:

STA: Strategic Trade Authorization

RPL: Servicing and replacement of parts and equipment

NLR: No License Required

GOV: Governments, international organizations, international inspections under the Chemical Weapons

Convention, and the International Space Station

TMP: Temporary imports, exports, reexports, and transfers (in-country)

LVS: Shipments of limited value