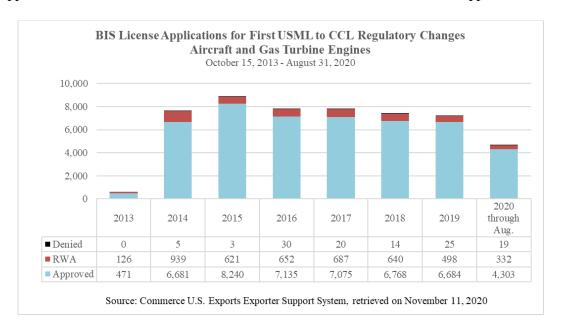
## The First USML to CCL Regulatory Change Aircraft and Gas Turbine Engines

October 15, 2013 to August 31, 2020

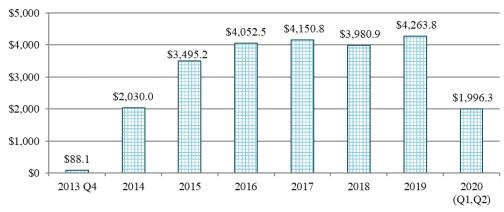
Since the first USML to CCL regulatory change became effective on October 15, 2013 to August 31, 2020, BIS has processed a total of 51,896 license application for a value of \$153.1 billion for the ten 600-Series items created by this rule. The average number of BIS processed licenses is 625 per month. BIS has approved a total of 47,285 licenses for a value of \$142.9 billion and the approval rate is 91.1%.



From October 15, 2013 to August 31, 2020, U.S. exports of items under the first USML to CCL regulatory change – Aircraft and Gas Turbine Engines items (9x610 and 9y619) under BIS jurisdiction totaled 474,449 shipments for \$24.8 billion.

U.S. Yearly Exports under the First USML to CCL Regulatory Change under BIS Jurisdiction

October 15, 2013 to August 31, 2020 \$million



Source: Automated Export System, October 28, 2020

## U.S. Quarterly Exports under the First USML to CCL Regulatory Change under BIS Jurisdiction



Source: Automated Export System, October 28, 2020

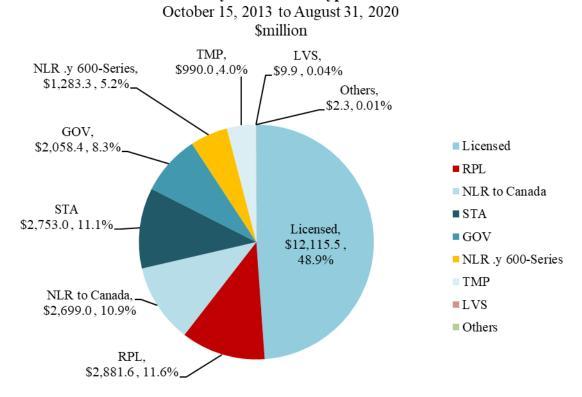
## The First USML to CCL Regulatory Change-Aircraft and Gas Turbines Top 15 Destinations of U.S. Exports under BIS Jurisdiction by Value

October 15, 2013 to August 31, 2020

October 13, 2013 to August 31, 2020				
		% of Total	Value	
Country	Shipment Count	Shipment Count	\$million	% of Total Value
Japan	38,782	8.2%	\$4,223.7	17.0%
Canada	36,267	7.6%	\$2,839.2	11.5%
United Kingdom	52,064	11.0%	\$2,488.9	10.0%
South Korea	30,275	6.4%	\$1,866.3	7.5%
Germany	17,796	3.8%	\$958.1	3.9%
Israel	19,343	4.1%	\$932.5	3.8%
Italy	14,307	3.0%	\$783.9	3.2%
Taiwan	15,061	3.2%	\$783.8	3.2%
Singapore	25,197	5.3%	\$783.5	3.2%
United Arab Emirates	17,931	3.8%	\$706.2	2.8%
Spain	14,792	3.1%	\$634.2	2.6%
Saudi Arabia	7,274	1.5%	\$586.6	2.4%
Australia	13,775	2.9%	\$528.8	2.1%
Poland	14,373	3.0%	\$499.9	2.0%
India	4,609	1.0%	\$450.3	1.8%
Top 15 Total	321,846		\$19,065.8	
Top 15 Total/				
Grand Total		67.8%		76.9%
Grand Total	474,449		\$24,792.9	
Source: Automated Export System, October 28, 2020				

Of \$24.8 billion in U.S. exports of 600-series items of the first USML to CCL regulatory change under BIS jurisdiction from October 15, 2013 to August 31, 2020, licensed exports totaled \$12.1 billion (48.9% of the total); Servicing and replacement of parts and equipment totaled \$2.9 billion (11.6%) and Strategic Trade Authorization totaled \$2.8 billion (11.1%).

U.S. Exports under the First USML to CCL Regulatory Change by BIS License Type



Source: Automated Export System, October 28, 2020

## BIS License Exceptions:

RPL: Servicing and replacement of parts and equipment

STA: Strategic Trade Authorization

NLR: No License Required

GOV: Governments, international organizations, international inspections under the Chemical Weapons

Convention, and the International Space Station

TMP: Temporary imports, exports, reexports, and transfers (in-country)

LVS: Shipments of limited value