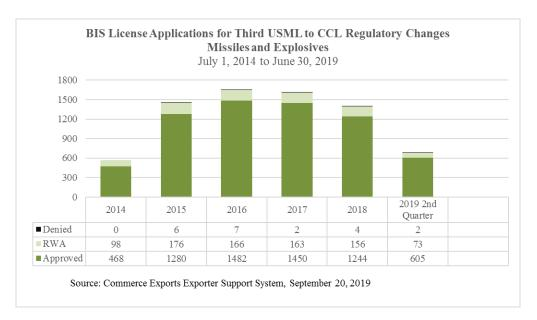
The Third USML to CCL Regulatory Change Missiles and Explosives July 1, 2014 to June 30, 2019

Since the third USML to CCL regulatory change became effective on July 1, 2014, BIS has processed a total of 7,382 license applications for a value of \$7.7 billion for the twenty 600-Series items created by this rule. The average number of BIS license applications is 123 per month through June 30, 2019. BIS has approved a total of 6,529 licenses for a value of \$7.1 billion and the approval rate is 88.4%.

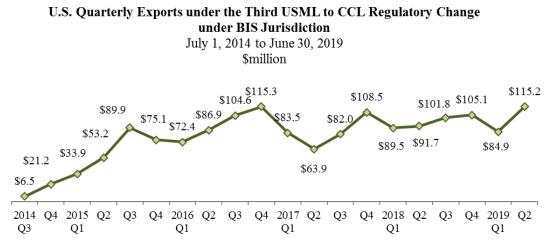


From July 1, 2014 to June 30, 2019, U.S. exports of items in the third USML to CCL regulatory change – Missiles and Explosives items (0y604, 0y614, 1y608 and 1y613) under BIS jurisdiction totaled 25,907 shipments for \$1.6 billion.



U.S. Yearly Exports under the Third USML to CCL Regulatory Change under BIS Jurisdiction July 1, 2014 to June 30, 2019

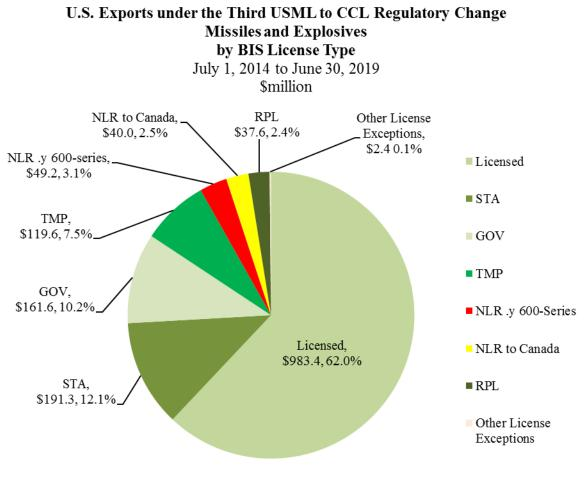
Source: Automated Export System, October 25, 2019



Source: Automated Export System, October 25 19, 2019

The Third USML to CCL Regulatory Change-Missiles and Explosives Top 15 Destinations of U.S. Exports under BIS Jurisdiction by Value				
July 1, 2014 to June 30, 2019				
		% of Total	Value	
Country	Shipment Count	Shipment Count	\$million	% of Total Value
Japan	2,264	8.7%	\$269.0	17.0%
United Kingdom	3,776	14.6%	\$205.8	13.0%
Mexico	2,852	11.0%	\$122.3	7.7%
Israel	1,335	5.2%	\$121.5	7.7%
Germany	2,065	8.0%	\$103.0	6.5%
Australia	897	3.5%	\$99.9	6.3%
Turkey	297	1.1%	\$71.3	4.5%
United Arab Emirates	275	1.1%	\$64.9	4.1%
Saudi Arabia	328	1.3%	\$61.3	3.9%
South Korea	643	2.5%	\$49.5	3.1%
Canada	2,708	10.5%	\$42.7	2.7%
Italy	262	1.0%	\$39.4	2.5%
Netherlands	424	1.6%	\$31.2	2.0%
Taiwan	188	0.7%	\$29.9	1.9%
Greece	222	0.9%	\$19.1	1.2%
Top 15 Total	18,536		\$1,330.8	
Top 15 Total/				
Grand Total		71.5%		84.0%
Grand Total	25,907		\$1,585.1	
Source: Automated Export System, October 25, 2019				

Of the \$1.6 billion of U.S. exports of 600-series items in the third USML to CCL regulatory change under BIS jurisdiction from July 1, 2014 to June 30, 2019, licensed exports totaled \$983.4 million (62.2% of the total); Strategic Trade Authorization (STA) totaled \$191.3 million (12.1%); and Governments and international organizations (GOV) totaled \$161.6 million (10.2%).



Source: Automated Export System, October 25, 2019

BIS License Exceptions:

STA: Strategic Trade Authorization
TMP: Temporary imports, exports, reexports, and transfers (in-country)
GOV: Governments, international organizations, international inspections under the Chemical
Weapons Convention and the International Space Station
NLR: No License Required
RPL: Servicing and replacement of parts and equipment