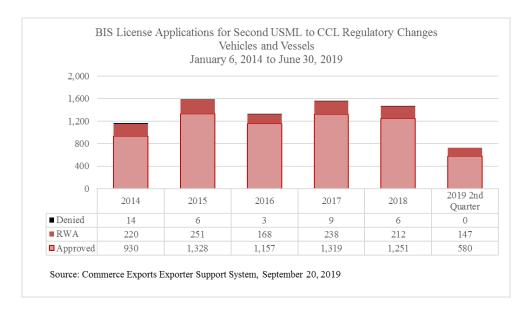
The Second USML to CCL Regulatory Change Vehicles and Vessels

January 6, 2014 to June 30, 2019

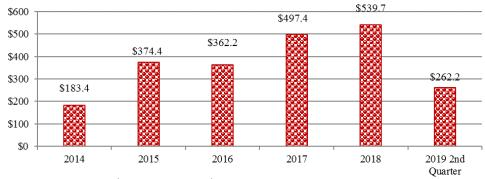
Since the second USML to CCL regulatory change became effective on January 6, 2014, BIS has processed a total of 7,834 license applications for a value of \$16.1 billion for the nineteen 600-Series items created by this rule through June 30, 2019. The average number of BIS license applications for is 119 per month. BIS has approved a total of 6,560 licenses for a value of \$13.3 billion and the approval rate is 83.7%.



From January 6, 2014 to June 30, 2019, U.S. exports of items in the second USML to CCL regulatory change – Vehicles and Vessels items (0y606, 8y609, 8y620 and 0y617) under BIS jurisdiction totaled 43,766 shipments for \$2.2 billion.

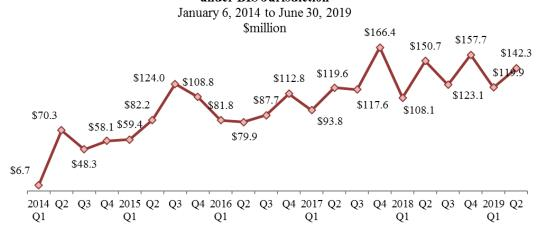
U.S. Exports under the Second USML to CCL Regulatory Change under BIS Jurisdiction

January 6, 2014 to June 30, 2019 \$million



Source: Automated Export System, October 22, 2019

U.S. Quarterly Exports under the Second USML to CCL Regulatory Change under BIS Jurisdiction



Source: Automated Export System, October 22, 2019

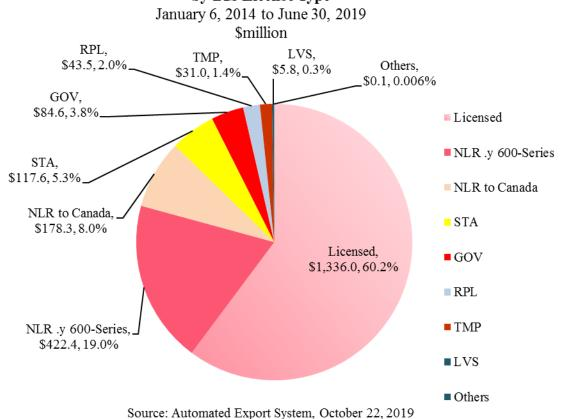
The Second USML to CCL Regulatory Change-Vehicles and Vessels Top 15 Destinations of U.S. Exports under BIS Jurisdiction by Value

January 6, 2014 to June 30, 2019

	-	% of Total	Value	% of Total
Country	Shipment Count	Shipment Count	\$million	Value
Israel	4,063	9.3%	\$382.1	18.2%
South Korea	7,123	16.3%	\$376.8	12.6%
Canada	9,016	20.6%	\$265.6	9.3%
Saudi Arabia	911	2.1%	\$112.2	8.2%
Iraq	140	0.3%	\$98.8	3.7%
Japan	3,288	7.5%	\$92.9	3.7%
Turkey	861	2.0%	\$84.9	3.4%
United Kingdom	6,605	15.1%	\$77.7	3.4%
Germany	1,686	3.9%	\$67.1	3.2%
Egypt	170	0.4%	\$64.8	2.9%
United Arab Emirates	521	1.2%	\$62.3	2.7%
Australia	1,091	2.49%	\$56.1	2.4%
Tunisia	17	0.0%	\$45.6	1.8%
Beligum	248	0.6%	\$45.2	1.6%
Kuwait	429	1.0%	\$37.7	1.5%
Top 15 Total	36,169		\$1,869.7	
Top 15 Total/				
Grand Total		82.6%		84.3%
Grand Total	43,766		\$2,219.2	
Source: Automated Export System, October 22, 2019				

Of the \$2.2 billion in U.S. exports of 600-series items in the second USML to CCL regulatory change under BIS jurisdiction from January 6, 2014 to June 30, 2019, licensed exports totaled \$1.3 billion (60.2% of the total); No License Required (NLR) for .y 600-series items totaled \$422.4 million (19.0%); and NLR for 600-series items to Canada totaled \$178.3 million (8.0%).

U.S. Exports under the Second USML to CCL Regulatory Change by BIS License Type



BIS License Exceptions:

NLR: No License Required

GOV: Governments, international organizations, international inspections under the Chemical

Weapons Convention and the International Space Station

STA: Strategic Trade Authorization

RPL: Servicing and replacement of parts and equipment

TMP: Temporary imports, exports, reexports, and transfers (in-country)

LVS: Shipments of limited value