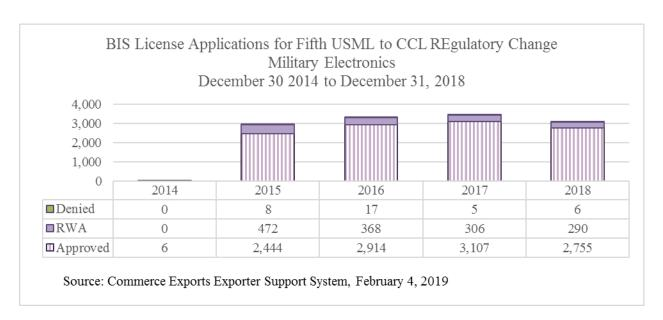
The Fifth USML to CCL Regulatory Change Military Electronics

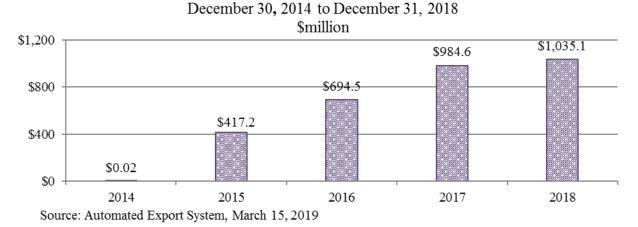
December 30, 2014 to December 31, 2018

Since the fifth USML to CCL regulatory change became effective on December 30, 2014, the average number of BIS license applications for the eight 600-Series items (3y611 and 9y620) created by this rule is 268 per month through December 31, 2018. The approval rate is 88.1%.

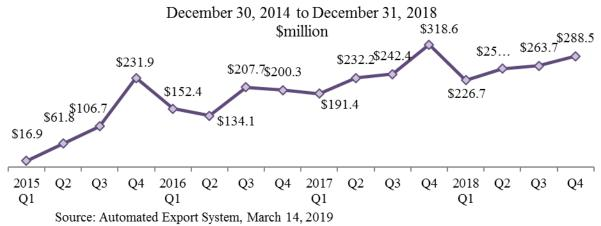


From the effective date of December 30, 2014 to December 31, 2018, U.S. exports of items in the fifth USML to CCL regulatory change – Military Electronics items (3y611 and 9y620) under BIS jurisdiction totaled 46,321 shipments for \$3.1 billion.

Yearly U.S. Exports under the Fifth USML to CCL Regulatory Change under BIS Jurisdiction



U.S. Quarterly Exports under the Fifth USML to CCL Regulatory Change under BIS Jurisdiction



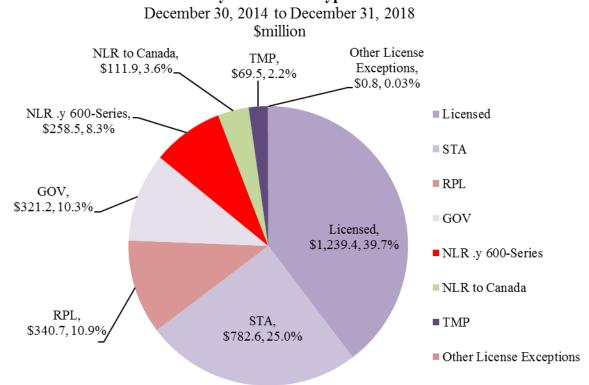
The Fifth USML to CCL Regulatory Change-Military Electronics Top 15 Destinations of U.S. Exports under BIS Jurisdiction

December 30, 2014 to December 31, 2018

	December 50, 2	2011 to December 31	1, 2010	
		% of Total	Value	
Country	Shipment Count	Shipment Count	\$million	% of Total Value
Japan	5,543	12.0%	\$862.0	27.6%
United Kingdom	6,322	13.6%	\$261.5	8.4%
Saudi Arabia	1,087	2.3%	\$234.5	7.5%
South Korea	2,464	5.3%	\$197.2	6.3%
United Arab Emirates	698	1.5%	\$181.7	5.8%
Australia	2,117	4.6%	\$156.4	5.0%
Canada	2,876	6.2%	\$149.0	4.8%
Germany	2,474	5.3%	\$117.5	3.8%
Italy	2,330	5.0%	\$105.6	3.4%
Israel	1,937	4.2%	\$92.8	3.0%
Taiwan	585	1.3%	\$77.6	2.5%
France	1,905	4.1%	\$71.8	2.3%
Turkey	1,077	2.3%	\$65.9	2.1%
Denmark	723	1.6%	\$59.1	1.9%
Mexico	3,635	7.8%	\$54.9	1.8%
Top 15 Total	35,773		\$2,687.5	
Top 15 Total/Grand Total		77.2%		86.0%
Grand Total	46,321		\$3,124.6	
	Source: Automate	d Export System, March	15, 2019	

Of the \$3.1 billion in U.S. exports of 600-series items in the fifth USML to CCL regulatory change under BIS jurisdiction from December 30, 2014 to December 31, 2018, licensed exports totaled \$1.2 billion (39.7% of the total); Strategic Trade Authorization (STA) totaled \$782.6 million (25.0%) and Servicing and replacement of parts and equipment (RPL) totaled \$340.7 million (10.9%).

U.S. Exports under the Fifth USML to CCL Regulatory Change Military Electronics by BIS License Type



Source: Automated Export System, March 14, 2019

BIS License Exceptions:

STA: Strategic Trade Authorization

RPL: Servicing and replacement of parts and equipment

GOV: Governments, international organizations, international inspections under the Chemical Weapons

Convention, and the International Space Station

NLR: No License Required

TMP: Temporary imports, exports, reexports, and transfers (in-country)