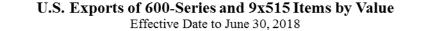
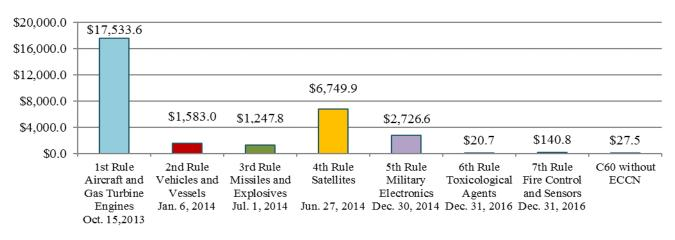
Statistics of U.S. Exports of 600-Series and 9x515 Items

Total U.S. Exports of 600-Series and 9x515 Items

U.S. exports of 600-Series and 9x515 items from October 15, 2013 to June 30, 2018 totaled 437,642 shipments¹ for approximately \$30.2 billion.

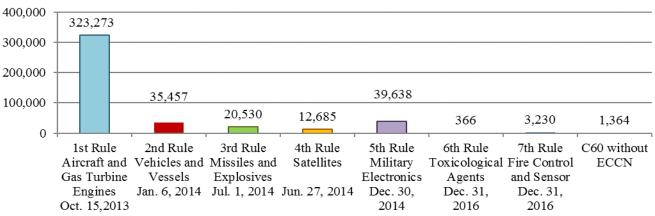


\$million



Source: Automated Export System, July 24, 2018

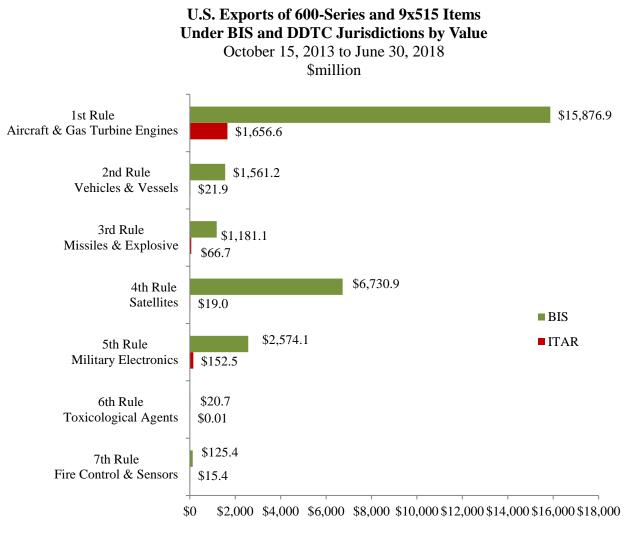
U.S. Exports of 600-Series and 9x515 Items by Shipment Count Effective Date to June 30, 2018



Source: Automated Export System, July 24, 2018

¹ Shipments are defined as exports being sent from one order party to one consignee located in a single country of destination on a single conveyance on the same day.

Of the \$30.2 billion in U.S. exports of 600-Series and 9x515 items from October 15, 2013 to June 30, 2018, \$28.2 billion (93.6% of the total) was shipped under BIS jurisdiction; and \$2.0 billion (6.4%) was shipped under DDTC jurisdiction².



Source: Automated Export System, July 31, 2018

 $^{^{2}}$ Note: The totals above under DDTC jurisdiction are derived from Exporter reporting of USML categories with an .x paragraph when the 600-Series ECCN has also been reported in the AES transaction.

U.S. Exports of 600-Series Items under BIS Authorization

Of the \$28.2 billion in U.S. exports under BIS jurisdiction from October 15, 2013 to June 30, 2018:

- ▶ \$21.5 billion were for 600-series items; and
- \blacktriangleright \$6.7 billion were for 9x515 items.

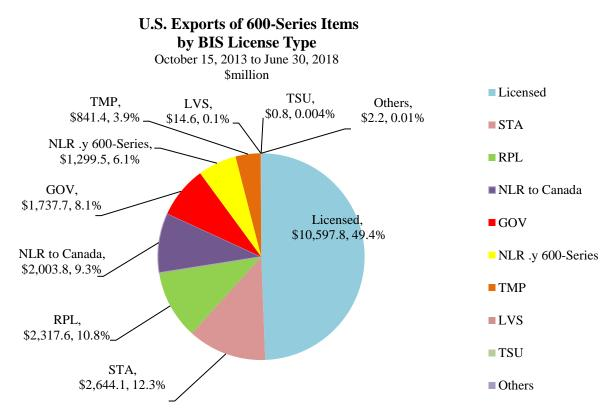
Of the \$21.5 billion in U.S. exports under BIS jurisdiction for 600-sereis items, the top 15 destinations were Japan with \$3.7 billion (17.2% of the total value), Canada with \$2.3 billion (10.6%) and United Kingdom with \$2.2 billion (10.3%).

Top Fif	teen Destinations of	U.S. Exports of 600-	Series Items by Va	llue
	unde	er BIS Jurisdiction		
	October 1	5, 2013 to June 30, 20	018	
		% of Total	Value	
Country	Shipment Counts	Shipment Count	\$million	% of Total Value
Japan	33,524	8.4%	\$3,684.1	17.2%
Canada	32,909	8.2%	\$2,284.7	10.6%
United Kingdom	43,062	10.8%	\$2,203.4	10.3%
South Korea	27,575	6.89%	\$1,650.7	7.7%
Israel	16,041	4.0%	\$1,017.5	4.7%
Germany	15,748	3.9%	\$861.0	4.0%
United Arab Emirates	14,071	3.5%	\$742.3	3.5%
Italy	11,221	2.8%	\$669.7	3.1%
Saudi Arabia	6,490	1.6%	\$662.4	3.1%
Australia	12,352	3.1%	\$634.0	3.0%
Taiwan	16,200	4.1%	\$514.5	2.4%
Singapore	8,945	2.2%	\$510.6	2.4%
Spain	10,187	2.547%	\$475.4	2.2%
Mexico	15,232	3.8%	\$386.1	1.8%
Turkey	7,163	1.8%	\$355.9	1.7%
Top 15 Total	270,720		\$16,652.5	
Top 15 Total/				
Grand Total		67.7%		77.6%
Grand Total	399,936		\$21,459.6	
	Source: Automa	ated Export System, July 3	31, 2018	

U.S. Exports of 600-Series Items by ECCNs and License Type under BIS Authorization

Top Ten ECCNs of U.S. Exports of 600-Series Items by Value under BIS Jurisdiction			
October 15, 2013 to June 30, 2018			
ECCN	Description		
9A610	Military aircraft and related commodities		
9A619	Military gas turbine engines and related commodities		
3A611	Military electronics		
0A606	Ground vehicles and related commodities		
1A613	Armored and protective "equipment" and related commodities		
9A604	Commodities related to launch vehicles, missiles, and rockets		
	Test, inspection, and production "equipment" and related commodities "specially designed" for the "development" or "production" of commodities enumerated in ECCN 9A610 or		
9B610	USML Category VIII		
0A614	Military training "equipment"		
8A609	Surface vessels of war and related commodities		
0A617	Miscellaneous "equipment," materials, and related commodities		
Source: Automat	ed Export System, July 31, 2018		

Of the \$21.5 billion in U.S. exports of 600-series items under BIS jurisdiction from October 15, 2013 to June 30, 2018, licensed exports totaled \$9.8billion (49.1% of the total); STA totaled \$2.5 billion (12.5%); and RPL totaled \$2.2 billion (10.9%).



Source: Automated Export System, July 31, 2018

BIS License Exceptions:

STA: Strategic Trade Authorization

RPL: Servicing and replacement of parts and equipment

NLR: No License Required

GOV: Governments, international organizations, international inspections under the Chemical Weapons Convention, and the International Space Station

TMP: Temporary imports, exports, reexports, and transfers (in-country)

LVS: Shipments of limited value

TSU: Technology and sortware-unrestricted