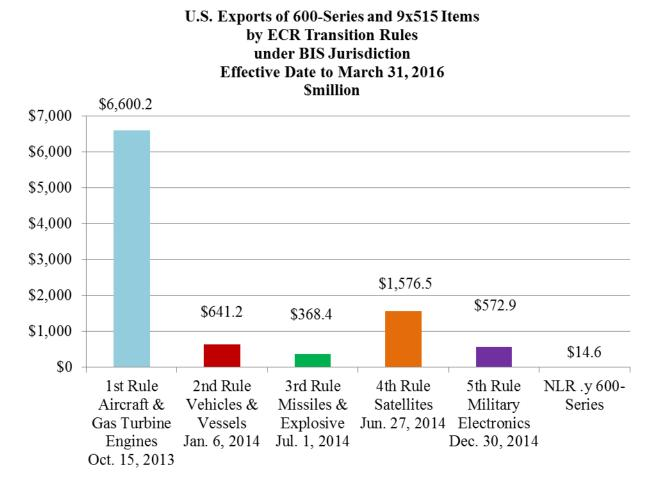
Export Control Reform

U.S. Exports for 600-Series and 9x515 Items Under BIS Jurisdiction October 15, 2013 to March 31, 2016

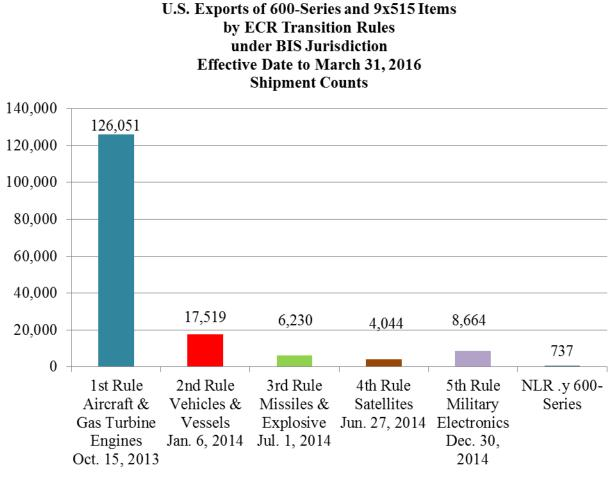
Since the 1st ECR Transition Rule became effective on October 15, 2013, military items in 15 categories of the United States Munitions List (USML) that do not warrant control on the USML have transitioned to the Commerce Control List (CCL) under President Obama's Export Control Reform Initiative. New Export Control Classification Numbers (ECCNs) known as 600-Series and 9x515 are created for these items.

The U.S. exports of 600-Series and 9x515 items from October 15, 2013 to March 31, 2016 totaled 181,211 shipments¹ for approximately \$10.9 billion. Of these, \$9.8 billion (89.9% of the total) was shipped under BIS jurisdiction; and \$1.1 billion (10.1%) was shipped under DDTC jurisdiction.



Source: Automated Export System, April 2016

¹ Shipments are defines as exports being sent from one order party to one consignee located in a single country of destination on a single conveyance and on the same day.



Source: Automated Export System, April 2016

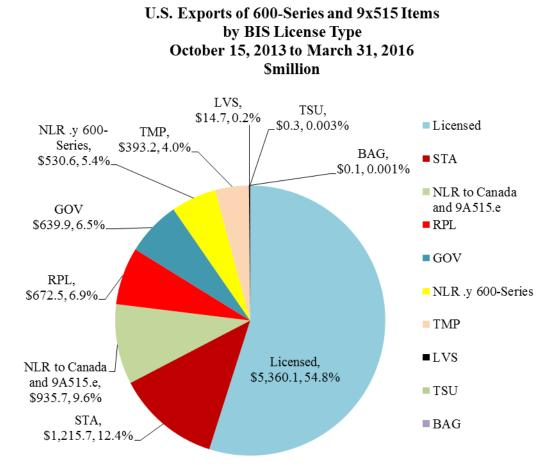
Of the \$9.8 billion in U.S. exports of 600-series and 9x515 items under BIS jurisdiction, the top destinations were Japan with \$1.5 billion (15.8% of the total value), Canada with \$980.1 million (10.0%) and French Guiana where The Guiana Space Center run by France and the European Union located with \$864.9 million (8.8%).

Top Ten Destinations of U.S. Exports of 600-Series and 9x515 Items by Value under BIS Jurisdiction October 15, 2013 to March 31, 2016									
							% of Total	Value	
					Country	Shipment Counts	Shipment Count	\$million	% of Total Value
Japan	16,744	10.3%	\$1,544.4	15.8%					
Canada	15,286	9.4%	\$980.1	10.0%					
French Guiana	17	0.0%	\$864.9	8.8%					
United Kingdom	17,991	11.0%	\$748.8	7.7%					
South Korea	13,086	8.0%	\$677.2	6.9%					
Mexico	6,651	4.1%	\$504.5	5.2%					
Germany	7,285	4.5%	\$324.4	3.3%					
Israel	6,749	4.1%	\$324.3	3.3%					
Italy	4,878	3.0%	\$293.0	3.0%					
Singapore	6,716	4.1%	\$259.5	2.7%					
Top Ten Total	95,403		\$6,521.2						
Top Ten Total/									
Grand Total		58.4%		66.7%					
Grand Total	163,245		\$9,773.8						

Note: The Guiana Space Center, run by France and European Union, is located in French Guiana.

Source: Automated Export System, April 2016

Of \$9.8 billion of the U.S. exports of 600-sereis and 9x515 items under BIS jurisdiction, licensed exports totaled \$5.4 billion (54.8%); and Strategic Trade Authorization (STA) exports totaled \$1.2 billion (12.4%).



Source: Automated Export System, April 2016

License Exceptions:

STA: Strategic Trade Authorization
NLR: No License Required
RPL: Servicing and replacement of parts and equipment
GOV: Governments, international organizations, international inspections under the Chemical
Weapons Convention, and the International Space Station
TMP: Temporary imports, exports, reexports, and transfers (in-country)
LVS: Shipments of limited value
TSU: Technology and software-unrestricted
BAG: Baggage